

0

2023 Campus Safety and Security Survey

Institution: (243568001)

User ID: C2435681

Screening Questions

Please answer these questions carefully. The answers you provide will determine which screens you will be asked to complete for this data collection.

- 1. Does your institution provide On-campus Student Housing Facilities?
 - No.
 - Yes. (If Yes is selected, you must enter the number of student housing facilities below and enter Fire Statistics for each facility.)

Number of On-campus Student Housing Facilities:

2.	Does your	institution	have any	noncampus	buildings	or properties?
----	-----------	-------------	----------	-----------	-----------	----------------

- Yes
- O No

3. Have you combined statistics that you received from the local or state police with your institution statistics for this report? If you answer No to this question, you will be asked to provide the data you received from the local and state police separately.

- O Yes. Local and/or state law enforcement agencies provided us with statistics that we are combining with statistics collected by our campus security authorities.
- O No. We are not combining the statistics because we cannot determine whether the statistics we obtained from local and/or state law enforcement agencies are for on-campus incidents or public property incidents.
- Not available. We cannot determine if the statistics we obtained from local and/or state law enforcement agencies are for our Clery geography.
- Not available. We made a good-faith effort to obtain statistics from local and/or state law enforcement agencies, but the agencies did not comply with

our request.

Criminal Offenses - On campus

For each of the following criminal offenses, enter the number reported to have occurred On Campus.

Total occurrences On campus Criminal offense a. Murder/Non-negligent manslaughter b. Manslaughter by Negligence c. Rape d. Fondling e. Incest f. Statutory rape g. <u>Robbery</u> h. Aggravated assault . Burglary j. Motor vehicle theft (Do not include theft from a motor vehicle) k. Arson

Caveat:

If you have changed prior years' data, you must add a caveat explaining the change. Use the following format: "For (YEAR), Line (X) was changed from (A) to (B) because (REASON)."

Criminal Offenses - Noncampus

For each of the following criminal offenses, enter the number reported to have occurred in or on Noncampus buildings or property.

Criminal offense

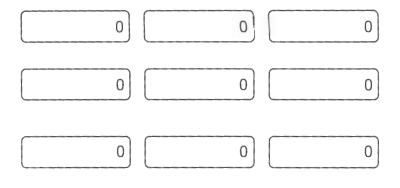
Total occurrences in or on Noncampus buildings or property

	2020	2021	2022
a. <u>Murder/Non-negligent manslaughter</u>	0	0	0
b. <u>Manslaughter by Negligence</u>	0	0	0
c. <u>Rape</u>	0	0	0
d. <u>Fondling</u>	0	0	0
e. <u>Incest</u>	0	0	0
f. <u>Statutory rape</u>	0	0	0
g. <u>Robbery</u>	0	0	0
h. <u>Aggravated assault</u>	0	0	0

2023 Campus Safety and Security Survey

i.	Burglary

j. <u>Motor vehicle theft</u> (Do not include theft *from* a motor vehicle)



Caveat:

k. <u>Arson</u>

If you have changed prior years' data, you must add a caveat explaining the change. Use the following format: "For (YEAR), Line (X) was changed from (A) to (B) because (REASON)."

Criminal Offenses - Public Property

For each of the following criminal offenses, enter the number reported to have occurred on Public Property.

Criminal offense

Total occurrences on Public Property

	2020	2021	2022
a. <u>Murder/Non-negligent manslaughter</u>	0	0	0
b. <u>Manslaughter by Negligence</u>	0	0	0
c. <u>Rape</u>	0	0	0
d. <u>Fondling</u>	0	0	0
e. <u>Incest</u>	0	0	0

https://surveys.ope.ed.gov/campussafety/#/read-only-survey/243568001/crime?authToken=eyJhbGciOiJIUzI1NilsInR5cCl6lkpXVCJ9.eyJ1bmlxdWVf... 4/2

9/25/23, 11:43 AM	2023 Campus Safety and Security Survey
f. <u>Statutory rape</u>	
g. <u>Robbery</u>	
h. <u>Aggravated assault</u>	
i. <u>Burglary</u>	
j. <u>Motor vehicle theft</u> (Do not include theft <i>from</i> a motor vehicle)	
k. <u>Arson</u>	

Caveat:

If you have changed prior years' data, you must add a caveat explaining the change. Use the following format: "For (YEAR), Line (X) was changed from (A) to (B) because (REASON)."

Hate Crimes - On campus

For the criminal offenses listed below, first enter the total number of <u>Hate Crimes</u> that were reported to have occurred <u>On campus</u>. Then break down each total by category of bias (e.g., race, religion).

Criminal offense	Total	Total		Occurrences of Hate crimes (Category of Bias for crimes)						
		Race	Religion	Sexual orientati		Gender Identity	Disability Ethnicity	National Origin		

9/25/23, 11:43 AM	2023 Campus Safety and Security Survey
a. <u>Murder/ Non-negligent</u> <u>manslaughter</u>	
с. <u>Rape</u>	
d. <u>Fondling</u>	
e. <u>Incest</u>	
f. <u>Statutory rape</u>	
g. <u>Robbery</u>	
h. <u>Aggravated assault</u>	
i. <u>Burglary</u>	
j. <u>Motor vehicle theft</u> (Do not include theft <i>from</i> a motor vehicle)	
k. <u>Arson</u>	
l. <u>Simple assault</u>	
m. <u>Larceny-theft</u>	
n. Intimidation	
o. <u>Destruction/damage/</u> <u>vandalism of property</u>	

2023 Campus Safety and Security Survey

Criminal offense	Total		Occurren	ces of Hat	te crimes	(Category	of Bias for crimes)	
		Race	Religion	Sexual orientatio	Gender on	Gender Identity	Disability Ethnicity	National Origin
a. <u>Murder/ Non-negligent</u> <u>manslaughter</u>	0	0	0	0	0	0	0 0	0
с. <u>Rape</u>	0	0	0	0	0	0	0 0	0
d. <u>Fondling</u>	0	0	0	0	0	0	0 0	0
e. <u>Incest</u>	0	0	0	0	0	0	0 0	0
f. <u>Statutory rape</u>	0	0	0	0	0	0	0 0	0
g. <u>Robbery</u>	0	0	0	0	0	0	0 0	0
h. <u>Aggravated assault</u>	0	0	0	0	0	0	0 0	0
i. <u>Burglary</u>	0	0	0	0	0	0	0 0	0
j. <u>Motor vehicle theft</u> (Do not include theft <i>from</i> a motor vehicle)	0	0	0	0	0	0	0 0	0
k. <u>Arson</u>	0	0	0	0	0	0	0 0	0
I. <u>Simple assault</u>	0	0	0	0	0	0	0 0	0
m. <u>Larceny-theft</u>	0	0	0	0	0	0	0 0	0
n. Intimidation	0	0	0	0	0	0	0 0	0

https://surveys.ope.ed.gov/campussafety/#/read-only-survey/243568001/crime?authToken=eyJhbGciOiJIUzI1NilsInR5cCI6IkpXVCJ9.eyJ1bmlxdWVf... 7/2

9/25/23, 11:43 AM		2023 Ca	ampus Safety and Security	Survey		
o. <u>Destruction/damage/</u> <u>vandalism of property</u>	0 0	0 0	0 0	0	0 0	0
YEAR 2020						
Criminal offense	Total	Occurren	aces of Hate crimes	(Category	of Bias for crimes)	
	Race	Religion	Sexual Gender orientation	Gender Identity	Disability Ethnicity	/ National Origin
a. <u>Murder/ Non-negligent</u> <u>manslaughter</u>	0		0 0	0	0 0	0
с. <u>Rape</u>			0 0	0	0 0	0
d. <u>Fondling</u>			0 0	0	0 0	0
e. <u>Incest</u>	0		0 0	0	0 0	0
f. <u>Statutory rape</u>	0		0 0	0	0 0	0
g. <u>Robbery</u>			0 0	0	0 0	0
h. <u>Aggravated assault</u>			0 0	0	0 0	0
i. <u>Burglary</u>	0		0 0	0	0 0	0
j. <u>Motor vehicle theft</u>			0 0	0	0 0	0
k. <u>Arson</u>	0	0 0	0 0	0	0 0	0
l. <u>Simple assault</u>	0		0 0	0	0 0	0

2023 Campus Safety and Security Survey

m. <u>Larceny-theft</u>	
n. Intimidation	
o. <u>Destruction/damage/</u> <u>vandalism of property</u>	

Caveat:

If you have changed prior years' data, you must add a caveat explaining the change. Use the following format: "For (YEAR), Line (X) was changed from (A) to (B) because (REASON)."

Hate Crimes - Noncampus

For the criminal offenses listed below, first enter the total number of <u>Hate Crimes</u> that were reported to have occurred in or on <u>Noncampus</u> buildings or property. Then break down each total by category of bias (e.g., race, religion).

Criminal offense	Total	Occurren	ices of Hat	te crimes	(Category	of Bias foi	r crimes)	
	Race	Religion	Sexual orientatio	Gender on	Gender Identity	Disability	Ethnicity	National origin
a. <u>Murder/ Non-negligent</u> <u>manslaughter</u>	0 0	0	0	0	0	0	0	0
c. <u>Rape</u>	0 0	0	0	0	0	0	0	0
d. <u>Fondling</u>	0 0	0	0	0	0	0	0	0

2023 Campus Safety and Security Survey

e. <u>Incest</u>	
f. <u>Statutory rape</u>	
g. <u>Robbery</u>	
h. <u>Aggravated assault</u>	
i. <u>Burglary</u>	
j. <u>Motor vehicle theft</u> (Do not include theft <i>from</i> a motor vehicle)	
k. <u>Arson</u>	
l. <u>Simple assault</u>	
m. <u>Larceny-theft</u>	
n. Intimidation	
o. <u>Destruction/damage/</u> <u>vandalism of property</u>	

YEAR 2021

Criminal offense Total Occurrences of Hate crimes (Category of Bias for crimes) Gender Gender Disability Ethnicity National Religion Sexual Race orientation Identity Origin а. 0 0 0 0 0 0 0 0 0

https://surveys.ope.ed.gov/campussafety/#/read-only-survey/243568001/crime?authToken=eyJhbGciOiJIUzI1NilsInR5cCI6lkpXVCJ9.eyJ1bmlxdW... 10/2

Murder/ Non-negligent

<u>manslaughter</u>

c. <u>Rape</u>	0 0	
d. <u>Fondling</u>		
e. <u>Incest</u>	0 0	
f. <u>Statutory rape</u>	0 0	
g. <u>Robbery</u>		
h. <u>Aggravated assault</u>	0 0	
i. <u>Burglary</u>		
j. <u>Motor vehicle theft</u> (Do not include theft <i>from</i> a motor vehicle)	0 0	
k. <u>Arson</u>	0 0	
I. <u>Simple assault</u>	0 0	
m. <u>Larceny-theft</u>	0 0	
n. Intimidation	0 0	
o. <u>Destruction/damage/</u> vandalism of property	0 0	
YEAR 2020		
Criminal offense	Total	Occurrences of Hate crimes (Category of Bias for crimes)

https://surveys.ope.ed.gov/campussafety/#/read-only-survey/243568001/crime?authToken=eyJhbGciOiJIUz11NiIsInR5cCl6IkpXVCJ9.eyJ1bmlxdWV... 11/24

2023 Campus Safety and Security Survey

		Race	Religion	Sexual Gender orientation	Gender Identity	Disability Ethnicity	National Origin
a. <u>Murder/ Non-negligent</u> <u>manslaughter</u>	0	0	0	0 0	0	0 0	0
c. <u>Rape</u>	0	0	0	0 0	0	0 0	0
d. <u>Fondling</u>	0	0	0	0 0	0	0 0	0
e. <u>Incest</u>	0	0	0	0 0	0	0 0	0
f. <u>Statutory rape</u>	0	0	0	0 0	0	0 0	0
g. <u>Robbery</u>	0	0	0	0 0	0	0 0	0
h. <u>Aggravated assault</u>	0	0	0	0 0	0	0 0	0
i. <u>Burglary</u>	0	0	0	0 0	0	0 0	0
j. <u>Motor vehicle theft</u>	0	0	0	0 0	0	0 0	0
k. <u>Arson</u>	0	0	0	0 0	0	0 0	0
I. <u>Simple assault</u>	0	0	0	0 0	0	0 0	0
m. <u>Larceny-theft</u>	0	0	0	0 0	0	0 0	0
n. Intimidation	0	0	0	0 0	0	0 0	0
o. <u>Destruction/damage/</u> vandalism of property	0	0	0	0 0	0	0 0	0

https://surveys.ope.ed.gov/campussafety/#/read-only-survey/243568001/crime?authToken=eyJhbGciOiJIUzI1NilsInR5cCI6lkpXVCJ9.eyJ1bmlxdW... 12/2

Caveat:

If you have changed prior years' data, you must add a caveat explaining the change. Use the following format: "For (YEAR), Line (X) was changed from (A) to (B) because (REASON)."

Hate Crimes - Public Property

For the criminal offenses listed below, first enter the total number of <u>Hate Crimes</u> that were reported to have occurred on <u>Public Property</u>. Then break down each total by category of bias (e.g., race, religion).

Criminal offense	Total	Occurrences of Hate crimes (Category of Bias for crimes)			
	Race	Religion Sexual Gender Gender Disability Ethnicity Natio orientation Identity Orig			
a. <u>Murder/ Non-negligent</u> <u>manslaughter</u>	0 0		0		
c. <u>Rape</u>	0 0		0		
d. <u>Fondling</u>	0 0		0		
e. <u>Incest</u>	0 0		0		
f. <u>Statutory rape</u>	0 0		0		
g. <u>Robbery</u>	0 0		0		
h. <u>Aggravated assault</u>	0 0		0		

2023 Campus Safety and Security Survey

i. <u>Burglary</u>	
j. <u>Motor vehicle theft</u> (Do not include theft <i>from</i> a motor vehicle)	
k. <u>Arson</u>	
l. <u>Simple assault</u>	
m. <u>Larceny-theft</u>	
n. Intimidation	
o. <u>Destruction/damage/</u> <u>vandalism of property</u>	

Criminal offense	Total	Occurrences of Hate crimes (Category of Bias for crimes)				
	Race	Religion	Sexual Gender orientation	Gender Identity	Disability Ethnicity Nat Or	tional rigin
a. <u>Murder/ Non-negligent</u> <u>manslaughter</u>	0 0	0	0 0	0	0 0	0
c. <u>Rape</u>	0 0	0	0 0	0		0
d. <u>Fondling</u>	0 0	0	0 0	0		0
e. <u>Incest</u>	0 0	0		0	0 0	0

2023 Campus Safety and Security Survey

g. <u>Robbery</u>	0	0	0	0	0	0	0	0	0
h. <u>Aggravated assault</u>									
i. <u>Burglary</u>	0	0	0	0	0	0	0	0	0
j. <u>Motor vehicle theft</u> (Do not include theft <i>from</i> a motor vehicle)	0	0	0	0	0	0	0	0	0
k. <u>Arson</u>	0	0	0	0	0	0	0	0	0
I. <u>Simple assault</u>	0	0	0	0	0	0	0	0	0
m. <u>Larceny-theft</u>	0	0	0	0	0	0	0	0	0
n. Intimidation	0	0	0	0	0	0	0	0	0
o. <u>Destruction/damage/</u> <u>vandalism of property</u>	0	0	0	0	0	0	0	0	0
YEAR 2020									
Criminal offense	Total		Occurren	nces of Ha	te crimes	(Category	of Bias fo	or crimes)	
		Race	Religion	Sexual orientation	Gender on	Gender Identity	Disability	/ Ethnicity	National Origin
a. <u>Murder/ Non-negligent</u> <u>manslaughter</u>	0	0	0	0	0	0	0	0	0
с. <u>Rape</u>	0	0	0	0	0	0	0	0	0

https://surveys.ope.ed.gov/campussafety/#/read-only-survey/243568001/crime?authToken=eyJhbGciOiJIUz11NilsInR5cCl6lkpXVCJ9.eyJ1bmlxdW... 15/243568001/crime?authToken=eyJhbGciOiJIUz11NilsInR5cCl6lkpXVCJ9.eyJ1bmlxdW... 15/243568001/crime?authToken=eyJhbGciOiJIUz11NilsInR5cCl6lkpXVCJ9.eyJhbgciOiJIUZ11NilsInR5cCl6lkpXVCJ9.eyJhbgciOiJIUZ11NilsInR5cCl6lkpXVCJ9.eyJhbgciOiJIUZ11NilsInR5cCl6lkpXVCJ9.eyJhbgciOiJIUZ11NilsInR5cCl6lkpXVCJ9.eyJhbgciOiJIUZ11NilsInR5cCl6lkpXVCJ9.eyJhbg

2023 Campus Safety and Security Survey


d. <u>Fondling</u>	
e. Incest	
e. <u>moost</u>	
f. <u>Statutory rape</u>	
g. <u>Robbery</u>	
h. <u>Aggravated assault</u>	
i. <u>Burglary</u>	
j. <u>Motor vehicle theft</u>	
k. <u>Arson</u>	
l. <u>Simple assault</u>	
m. <u>Larceny-theft</u>	
n. Intimidation	
o. <u>Destruction/damage/</u> <u>vandalism of property</u>	

Caveat:

If you have changed prior years' data, you must add a caveat explaining the change. Use the following format: "For (YEAR), Line (X) was changed from (A) to (B) because (REASON)."


VAWA Offenses - On Campus

For each of the following crimes, enter the number reported to have occurred On Campus.



Caveat:

If you have changed prior years' data, you must add a caveat explaining the change. Use the following format: "For (YEAR), Line (X) was changed from (A) to (B) because (REASON)."



VAWA Offenses - Noncampus

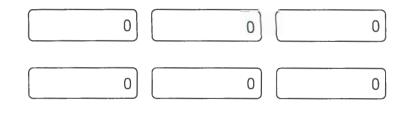
For each of the following crimes, enter the number reported to have occurred in or on <u>Noncampus</u> buildings or property.

Crime		Total occurrences in or on Noncampus buildings or property				
	2020	2021	2022			
a. <u>Domestic violence</u>	0	0	0			

2023 Campus Safety and Security Survey

b.	Dating	a vio	lence
ν.	Dating		CHOC

c. <u>Stalking</u>



Caveat:

If you have changed prior years' data, you must add a caveat explaining the change. Use the following format: "For (YEAR), Line (X) was changed from (A) to (B) because (REASON)."

VAWA Offenses - Public Property

For each of the following crimes, enter the number reported to have occurred on Public Property.

Crime Total occurences on Public Property
2020 2021 2022
a. Domestic violence 0 0 0

b. Dating violence

c. <u>Stalking</u>

Caveat:

If you have changed prior years' data, you must add a caveat explaining the change. Use the following format: "For (YEAR), Line (X) was changed from (A) to (B) because (REASON)."

Arrests - On campus

Enter the number of Arrests for each of the following crimes that occurred On Campus.

Crime

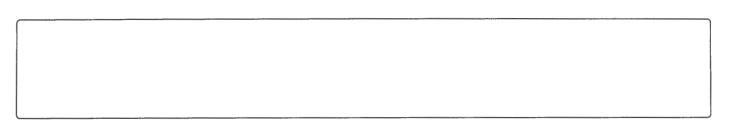
Number of Arrests

	2020	2021	2022
a. Weapons: carrying, possessing, etc.	0	0	0
b. <u>Drug abuse violations</u>	0	0	0
c. <u>Liquor law violations</u>	0	0	0

Please Note: Do NOT include drunkenness or driving under the influence in liquor law violations.

Caveat:

If you have changed prior years' data, you must add a caveat explaining the change. Use the following format: "For (YEAR), Line (X) was changed from (A) to (B) because (REASON)."



Arrests - Noncampus

Enter the number of Arrests for each of the following crimes that occurred in or on Noncampus buildings or property.

Crime

Number of Arrests

	2020		2021	2022
a. Weapons: carrying, possessing, etc.		0	0	0
b. <u>Drug abuse violations</u>		0	0	0
c. <u>Liquor law violations</u>		0	0	0
Please Note: Do NOT include drunkenness or driving und	der the influence	in liquor la	w violations.	

Caveat:

If you have changed prior years' data, you must add a caveat explaining the change. Use the following format: "For (YEAR), Line (X) was changed from (A) to (B) because (REASON)."

Arrests - Public Property

Enter the number of Arrests for each of the following crimes that occurred on Public Property.

Crime

Number of Arrests

	2020	2021	2022
a. <u>Weapons: carrying, possessing, etc.</u>	0	0	0
b. <u>Drug abuse violations</u>	0	0	0
c. <u>Liquor law violations</u>	0	0	0

Please Note: Do NOT include drunkenness or driving under the influence in liquor law violations.

Caveat:

If you have changed prior years' data, you must add a caveat explaining the change. Use the following format: "For (YEAR), Line (X) was changed from (A) to (B) because (REASON)."

Disciplinary Actions - On Campus

Enter the number of persons <u>referred for disciplinary action</u> for crimes that occurred <u>On Campus</u> for each of the following categories.

Do not include disciplinary actions that were strictly for school policy violations.

If the disciplinary action is the result of an arrest, please do not count it here; count the violation as 1 arrest.

Crime

Number of persons referred for Disciplinary Action

	2020	2021	2022
a. <u>Weapons: carrying, possessing, etc.</u>	0	0	0
b. <u>Drug abuse violations</u>	0	0	0
c. <u>Liquor law violations</u>	0	0	0
Please Note: Do NOT include drunkenness or driving und	ler the influence in liquor	law violations.	

Caveat:

If you have changed prior years' data, you must add a caveat explaining the change. Use the following format: "For (YEAR), Line (X) was changed from (A) to (B) because (REASON)."

Disciplinary Actions - Noncampus

Enter the number of persons <u>referred for disciplinary action</u> for crimes that occurred in or on <u>Noncampus</u> buildings or property for each of the following categories.

Do not include disciplinary actions that were strictly for school policy violations.

If the disciplinary action is the result of an arrest, please do not count it here; count the violation as 1 arrest.

Crime	Number of persons referred for Disciplinary Action		
	2020	2021	2022
a. Weapons: carrying, possessing, etc.	0	0	(
b. <u>Drug abuse violations</u>	0	0	(
c. Liquor law violations	0	0	(

Please Note: Do NOT include drunkenness or driving under the influence in liquor law violations.

Caveat:

If you have changed prior years' data, you must add a caveat explaining the change. Use the following format: "For (YEAR), Line (X) was changed from (A) to (B) because (REASON)."

Disciplinary Actions - Public Property

Enter the number of persons referred for disciplinary action for crimes that occurred on Public Property for each of

the following categories. Do not include disciplinary actions that were strictly for school policy violations. If the disciplinary action is the result of an arrest, please do not count it here; count the violation as 1 arrest.

Crime		Number of persons referred for Disciplinary Action		
	2020	2021	2022	

b. <u>Drug abuse violations</u> 0 0	0
c. <u>Liquor law violations</u>	0

Please Note: Do NOT include drunkenness or driving under the influence in liquor law violations.

Caveat:

If you have changed prior years' data, you must add a caveat explaining the change. Use the following format: "For (YEAR), Line (X) was changed from (A) to (B) because (REASON)."

Unfounded Crimes

Of those crimes that occurred <u>On Campus</u>, in <u>On-campus Student Housing Facilities</u>, on or in <u>Noncampus</u> property or buildings, and on <u>Public Property</u>, enter the number of crimes that were unfounded.

The total number of unfounded crimes should include all criminal offenses, hate crimes, domestic violence, dating violence, or stalking incidents that have been unfounded. Arrests and disciplinary actions cannot be unfounded.

		Number	
	2020	2021	2022

0

a.	Total	unfounded	crimes

0

0

Please Note: If a reported crime is investigated by law enforcement authorities and found to be false or baseless, the crime is "unfounded." Only sworn or commissioned law enforcement personnel may unfound a crime.

Count unfounded crimes in the year in which they were originally reported.

Caveat:

If you have changed prior years' data, you must add a caveat explaining the change. Use the following format: "For (YEAR), Line (X) was changed from (A) to (B) because (REASON)."